

Item #

## POLYMER UTILITY CARTS: **DEEP LEDGE SERIES**

Metro's Deep Ledge Series Utility Carts are designed for a wide variety of applications.

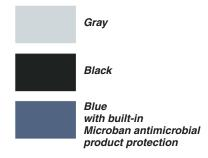
- Ultimate Cleanability: Smooth surfaces are designed to resist staining and wipe clean easily.
- Corrosion-Proof Shelves: All-polymer shelf will never corrode.
- Contains Spills: Deep Ledge Series shelves feature a deeper 2<sup>3</sup>/<sub>4</sub>" (70mm) ledge to contain product or spills.
- Specific Models with Microban® product protection: The blue Deep Ledge models ending in "MB" have built in Microban® product protection. This inhibits the growth of bacteria, mold, mildew, and fungi that cause odors, stains, and product degradation.
- Attractive Aesthetics allow for use in a variety of applications.
- Sturdy Construction: Each shelf can hold up to 150 lbs. (68kg), while each cart can hold up to 400 lbs. (180k).
- Easy-to-Adjust: Optional center shelf adjusts on 1" (25mm) increments.
- Ergonomic Handle designed for easy use.
- Easy, No-Tool Assembly: Ships knocked down.
- Deep Ledge Series carts are NSF listed.





Deep Ledge Cart (2-shelf)

#### Colors for Deep Ledge Series:



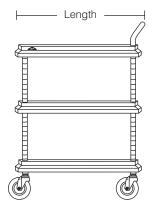
\*Microban® and the Microban® symbol are registered trademarks of the Microban Products Company, Huntersville, NC.

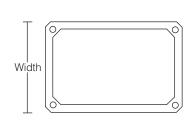


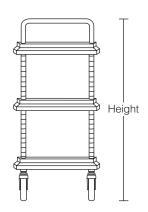


## POLYMER UTILITY CARTS: DEEP LEDGE SERIES









### **Deep Ledge Series Carts**

Cart is available in 2-shelf and 3-shelf models.

				App	rox.
		Width/Length/Height		Pkd.	Wt.
Model No.*	Description	(in.)	(mm)	(lbs.)	(kg)
BC2030-2D	2-shelf unit	21 <sup>1</sup> / <sub>2</sub> x32 <sup>3</sup> / <sub>4</sub> x41	546x831x1041	29	31.1
BC2030-3D	3-shelf unit	21 <sup>1</sup> / <sub>2</sub> x32 <sup>3</sup> / <sub>4</sub> x41	546x831x1041	371/2	17.0
BC2636-2D	2-shelf unit	27x38 <sup>3</sup> / <sub>4</sub> x41	685x984x1041	35	15.9
BC2636-3D	3-shelf unit	27x38 <sup>3</sup> / <sub>4</sub> x41	685x984x1041	461/2	21.1

## **Deep Ledge Carts with Microban® Product Protection**

(Blue color only)

			Width/Length/Height		Approx. Pkd. Wt.	
Model No.	Des	scription	(in.)	(mm)	(lbs.)	(kg)
BC2030-2[	DMB 2-St	nelf Unit	21 <sup>1</sup> / <sub>2</sub> x32 <sup>3</sup> / <sub>4</sub> x41	546x832x1041	29	13.1
BC2030-3[	DMB 3-Sh	nelf Unit	21 <sup>1</sup> / <sub>2</sub> x32 <sup>3</sup> / <sub>4</sub> x41	546x832x1041	$37^{1}/_{2}$	17.0
BC2636-2[	DMB 2-St	nelf Unit	27x38 <sup>3</sup> / <sub>4</sub> x41	685x984x1041	35	16.9
BC2636-3[	DMB 3-Sh	nelf Unit	27x383/4x41	685x984x1041	$46^{1/2}$	21.1

Note: Models feature (4) 4" (102mm) diameter swivel casters.



Colors available are: Gray (G), and Black (BL).

\*Add color designation to part number when specifying, i.e.: BC2030-3D\(\mathbb{G}\) = Three-shelf deep ledge cart in Gray. **Note:** Models feature (4) 4\* (102mm) diameter swivel casters.

# METR

## POLYMER UTILITY CARTS: DEEP LEDGE SERIES



Accessories



Deep Ledge Series with Wastebasket and Utility Bin Accessories

					Approx.	
			Width/Height/Depth		Pkd. Wt.	
Model No.	Description	Fits Cart	(in.)	(mm)	(lbs.)	(kg)
MF222	Wastebasket Only	Deep Ledge Series	14 <sup>3</sup> /8x15 <sup>3</sup> /8x10 <sup>3</sup> /8	365x391x264	2.8	1.3
BCWB2D	Wastebasket (including holder)	BC2030-D	21 <sup>1</sup> / <sub>4</sub> x27 <sup>1</sup> / <sub>3</sub> x13 <sup>1</sup> / <sub>4</sub>	540x700x337	8.0	3.8
BCUB2D	Utility Bin (including holder)	BC2030-D	21 <sup>1</sup> / <sub>4</sub> x7 <sup>3</sup> / <sub>4</sub> x14 <sup>1</sup> / <sub>2</sub>	540x197x368	6.0	2.7
UB1	Utility Bin Only	Deep Ledge Series	16 <sup>3</sup> / <sub>8</sub> x6x11	416x152x279	2	0.9

#### **Specifications**

Bin — ABS thermoplastic Wastebasket — polyethylene

All Metro Catalog Sheets are available on our website: www.metro.com



#### InterMetro Industries Corporation

North Washington Street, Wilkes-Barre, PA 18705 Phone: 570-825-2741

Product Information. U.S. and Canada: 1.800.992.1776 Outside U.S. and Canada: www.metro.com/contactus

L03-074A Printed in U.S.A Rev. 4/15