# HAMILT®N

# Automation of the EZ-96 DNA Methylation<sup>™</sup> MagPrep Kits

High-throughput, magnetic bead-based procedure for bisulfite conversion of DNA for methylation analysis on the Microlab<sup>®</sup> STAR<sup>™</sup>.

۲

( )

## Introduction

The need to detect and quantify DNA methylation efficiently and accurately has become even more crucial in many areas of biology. The well proven bisulfite conversion chemically modifies non-methylated cytosine into uracil, while methylated cytosine remains unchanged. The methylation profile can then be analyzed using applications including pyrosequencing, reduced representation bisulfite sequencing (RRBS), etc. Magnetic bead-based bisulfite converted DNA clean-up on the Microlab STAR platform enables highthroughput automated solutions for methylation analysis.

# **Materials and Methods**

Genomic DNA (gDNA) was extracted from healthy human blood with Zymo Research Quick-DNA™ Miniprep Plus Kit (Cat. #D4068). Forty-eight samples of isolated gDNA (600 ng) were used as input for bisulfite treatment using Zymo EZ-96 DNA Methylation-Lightning<sup>™</sup> MagPrep Kit (Cat. #D5040). Twenty-four of the extracted gDNA samples were processed manually and the other 24 samples were processed using the Microlab STAR.


The Microlab STAR used was configured with 8 Independent Pipetting Channels, Autoload (optional), CO-RE® 96 Multi-Probe Head (MPH), CO-RE Grippers, Hamilton Heater Shaker (HHS), Zymo magnetic rack, and all required tips and reagent carriers.

The DNA concentration was analyzed using Thermo Scientific<sup>™</sup> NanoDrop<sup>™</sup> 2000 UV-Vis Spectrophotometer.

Multiplex amplification was performed using locus-specific primer pairs and the Fluidigm<sup>®</sup> Access Array<sup>™</sup> System. The resulting amplicons were pooled for harvesting and subsequent barcoding according to Fluidigm guidelines. After barcoding, samples were cleaned up using the ZR-96 DNA Clean and Concentrator<sup>™</sup> (Cat. #D4023) and then prepared for massively parallel sequencing using an Illumina® MiSeq paired-end sequencing run. The protocol workflow is shown in Figure 1 (page 2).

HAMILTON

Lit. No. L50169 v1.0 - 06/2017





( )

## **Results and Discussion**

#### **Consistent Yields and High Quality**

۲

DNA concentration, recovered volume, and yields from replicate DNA samples were compared between 24 manually processed samples and 24 samples processed on the Microlab STAR. The results indicate that automation is comparable with the manual process (Figure 2). The manual samples have a CV of 7.1% and the automated samples have a CV of 5.4%.

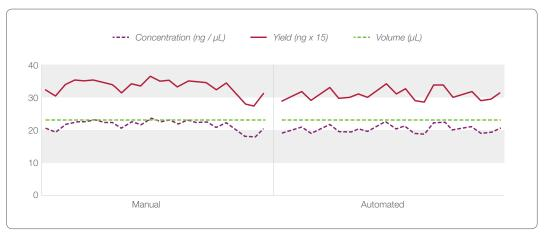


Figure 2: Comparison between manual and automated (Microlab STAR) sample processing.

#### **Multiplex Targeted Amplification and Sequencing**

Sequence reads were aligned according to the reference genome using Bismark, an aligner optimized for bisulfite sequence data and methylation calling. The methylation level of each accessed cytosine was estimated as the number of reads reporting a C, divided by the total number of reads reporting a C or T. Sequence data from sample replicates were graphed and assessed for correlation of DNA methylation values using linear regression analysis. Results show high correlation, indicating no significant difference between manual and automation processing, Figure 3.

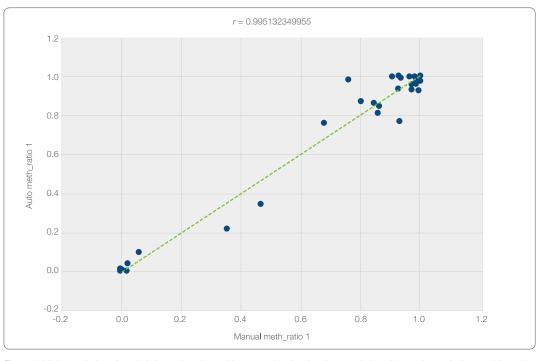


Figure 3: High correlation of methylation ratio values with scatterplot showing the correlation of several gene loci comprising 131 intersecting unique CpG sites between a single representative automated and manual comparison. The mean of the correlation scores (r-value) for all sample comparisons is  $r = 0.989199971 \pm 0.006039335$ .

\_\_\_\_\_0.200100 01.0 - 00/20

Figure 1: EZ-96 DNA Methylation

MagPrep Kits workflow.

## **Conclusions**

Samples processed using the EZ-96 DNA Methylation-Lightning MagPrep procedures with the Microlab STAR perform comparably with manual pipetting techniques and methods. This is shown by the successful recovery, amplification, and sequencing of both automated and manually processed samples, enabling an efficient solution for reliable high-throughput bisulfite conversion.

۲

Automation advantage includes reducing processing time of 96 samples from 8 hours to 1.5 hours, reduced manual tracking, and increased regulatory compliance.

#### **Products**

( )

Zymo Research Catalog Number	Kit Size
D5040	4 x 96 rxns
D5041	8 x 96 rxns
D5042	4 x 96 rxns
D5043	8 x 96 rxns
D5044	4 x 96 rxns
D5045	8 x 96 rxns
D5046	4 x 96 rxns
D5047	8 x 96 rxns
	D5040   D5041   D5042   D5043   D5044   D5045   D5046

# **Bisulfite Conversion Kit Selection**

	Compatible with Illumina	High	Input Cells and	Fastest,
	Infinium® Arrays	Speed	Tissues Directly	Most Convenient
	EZ DNA	EZ DNA	EZ DNA	EZ DNA
	Methylation	Methylation-Gold	Methylation-Direct	Methylation-Lightning
Conversion Time	12 – 16 hr	2.5 hr	3.5 hr	1 hr
Conversion Efficiency	> 99%	> 99%	> 99.5%	> 99.5%
Input (Volume)	500 pg – 2 μg DNA	500 pg – 2 µg DNA	50 pg – 2 μg DNA,	100 pg - 2 µg DNA
	(≤ 45 μL)	(≤ 50 µL)	10 – 10⁵ cells (≤ 20 μL)	(≤ 20 µL)

©2017 Hamilton Company. All rights reserved.

EZ-96 DNA Methylation-Lightning MagPrep is a trademark of Zymo Research Corp. NanoDrop is a trademark of Thermo Fisher Scientific.

All other trademarks are owned and/or registered by Hamilton Company in the U.S. and/or other countries Lit. No. L50169 v1.0 - 06/2017

Page 3

# HAMILTON

Web: www.hamiltoncompany.com/robotics Email: marketingrequest@hamiltoncompany.com United States +1-775-858-3000 United Kingdom, Ireland +44 (0) 121 272 92 80 Brazil +55 (11) 126 50562 **China** +86 21 6164 6567

France +33 184 008 420 **Italy** +39 39 689 33 93

**Spain, Portugal** +34 930 186 262

To find a subsidiary or distributor in your area, please visit, www.hamiltoncompany.com/contacts.

Denmark, Norway, Sweden, Finland +46 (0) 8 410 273 73

Austria, Benelux

Germany, Switzerland,

+49 (089) 248 804 808

۲